







A great window, door or patio door begins with experience, knowledge and most of all, passion.

Our team is passionate about artistry and craftsmanship. Every member not only has this passion, but is backed by years of experience.

Our job doesn't feel like work, because we do what we love – build beautiful windows and doors. No two are the same. Each has the personality and design requirements of the home it's being installed in, varying in design, colour and detail. And that's why our work is so close to our heart.

Choose KV Custom Windows + Doors for a design that will complement the architectural feel of your home and your personal style.

2

TABLE OF CONTENTS

DL Doorlite Collections

- 08. Alexandria
- 10. Avenue
- 12. Bolton
- 14. Castlegate
- 16. Duncan
- 18. Duxford
- 20. Dunvegan
- 22. Dayton
- 24. Fairfax
- 0.0 F16 L1
- 26. Fifeshire

Fraser

28.

- 30. Glencarin
- 32. Kenway
- 34. Millside
- 36. Oakdale
- 38. Santos
- 40. Torrington Sandblast
- 42. Wilshire

Wrought Iron Designs

- 46. Bordeaux
- 48. Hanover
- 50. Strathallen

TG Textured Glass Collections

- 54. Chinchilla
- 56. Rain
- 58. Sandblast

Specialty Door Collections

- 62. Venting Units
- 64. Internal Mini Blinds
- 66. Garden Door Designs
- 68. Executive Panels
- 70. Clearview
- 71. Grill Patterns
- 73. Internal Grills & Simulated Divided Lites

SDC SDC

Standard Door Collections

- 76. Alscott
- 78. Claremont
- 80. Massey
- 82. Misty



Door Options & Accessories

- 86. Steel Doors
- 94. Fibreglass Doors
- 98. Fibreglass Framing System
- 100. Textured Glass
- 102. KV Colours
- 104. Standard Features
- 108. Sill & Sill Extensions
- 109. Caming Options
- 110. Anatomy
- 112. Decorative Brickmolds
- 114. Advanced Lock Systems
- 116. Hardware
- 118. Technology
- 120. Condensation



Elegant designs made with care.

Our Doorlite Collections feature unique styles and designs that complement your home. Whether traditional or modern, we provide a custom door that truly reflects your style.



DL

Doorlite Collections

Alexandria

Glass Caming Options: Patina

Glass Type in Design: Clear Bevels/Flute/Kasumi/Rain

Please visit a local KV Dealer to see our full colour chart.


Doors Available in: Steel/Smooth Fibreglass/Woodgrain Fibreglass



The Alexandria collection brings classic distinction and refinement to your home.

The symmetrical, clear beveled glass edges of the striking glass create a strong visual presence and flair.







OPTIONS

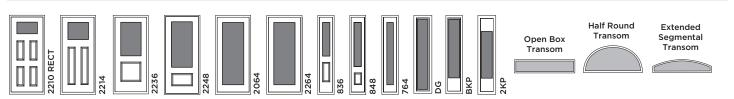









AVAILABLE SIZES



836




8

Doorlite Collections

Avenue Doorlite Collections

Doors Available in: Steel/Smooth Fibreglass/Woodgrain Fibreglass Glass Caming Options: Patina

Glass Type in Design: Sandblast Bevel/Rain/Seedy/Delta Sandblast Please visit a local KV Dealer to see our full colour chart.





OPTIONS





Doors Available in: Steel/Smooth Fibreglass/Woodgrain Fibreglass

Bo

Glass Caming Options: Patina/Zinc
Glass Type in Design: Kasumi/Clear Revel/ Mist

Glass Type in Design: Kasumi/Clear Bevel/ Mistlite



Bolton

Doorlite Collections

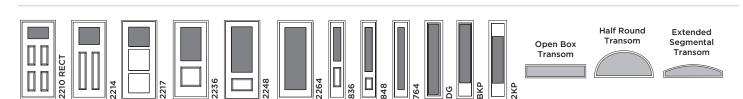


OPTIONS









Castlegate

Doors Available in: Steel/Smooth Fibreglass/Woodgrain Fibreglass Glass Caming Options: Patina/Zinc

Glass Type in Design: Clear Bevel/Sandblast/1/2" Clear Border Please visit a local KV Dealer to see our full colour chart.



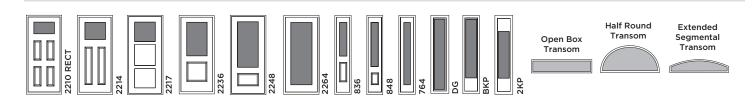
Castlegate

Doorlite Collections



OPTIONS






Duncan

Doors Available in: Steel/Smooth Fibreglass/Woodgrain Fibreglass Glass Caming Options: Patina

Glass Type in Design: Clear Bevel/Rain/Kasumi

Please visit a local KV Dealer to see our full colour chart.





Duncan's pronounced borders create an impressive outline that adds a lively character to your entryway.

classic patina caming.



OPTIONS

Privacy Scale

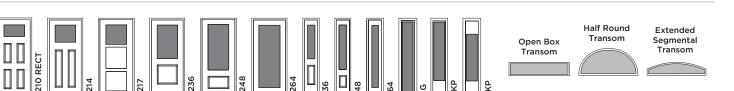
1 2 3 4 5 6 7 8










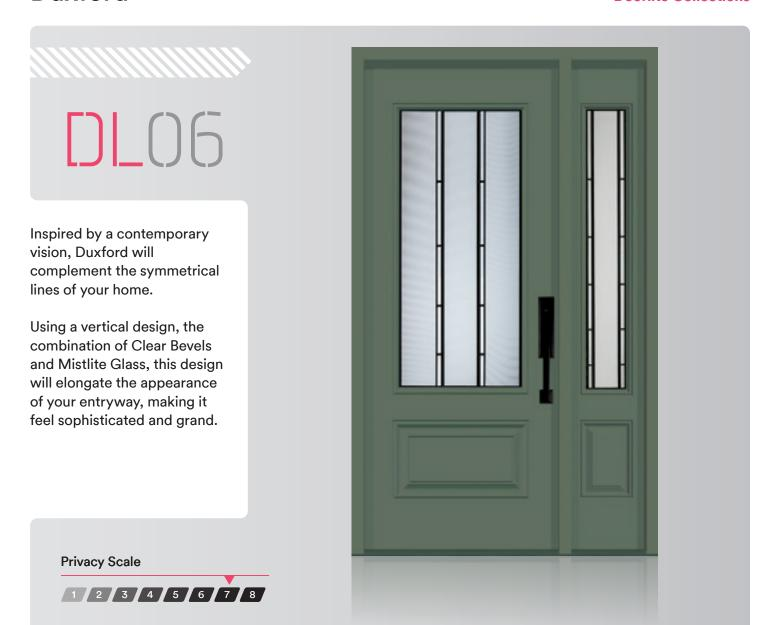


Duxford

Doors Available in: Steel/Smooth Fibreglass/Woodgrain Fibreglass Glass Caming Options: Patina/Zinc Glass Type in Design: Clear Bevels/Mistlite

Please visit a local KV Dealer to see our full colour chart.





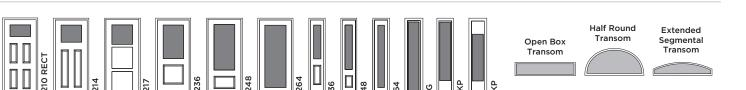
OPTIONS











Doors Available in: Steel/Smooth Fibreglass/Woodgrain Fibreglass Glass Caming Options: Satin Nickel/Patina

Glass Type in Design: Clear Ripple/Glue Chip/Clear Bevel

Please visit a local KV Dealer to see our full colour chart.



Dunvegan

Doorlite Collections



by combining Satin Nickel or Patina caming with Clear Ripple and Glue Chip glass.

The Dunvegan is a simple design that conveys style and elegance.



1 2 3 4 5 6 7 8

OPTIONS

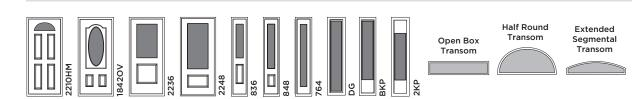
Privacy Scale












Dayton

Doors Available in: Steel/Smooth Fibreglass/Woodgrain Fibreglass Glass Caming Options: Patina/Satin Nickel Glass Type in Design: Granite/Clear Bevels/Luminating Please visit a local KV Dealer to see our full colour chart.



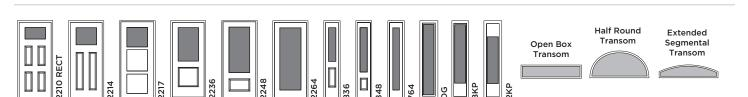


OPTIONS









Doors Available in: Steel/Smooth Fibreglass/Woodgrain Fibreglass Glass Type in Design: Sandblast with 3/4" Clear Edge Please visit a local KV Dealer to see our full colour chart.

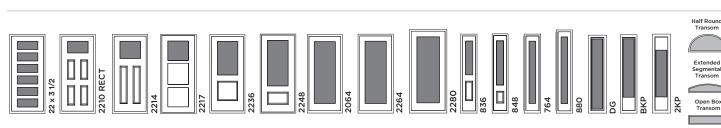






OPTIONS








Fifeshire

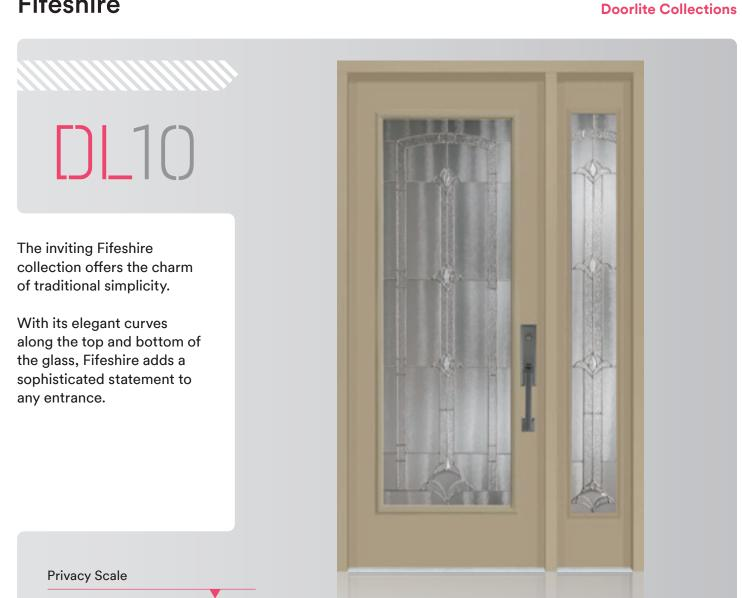
Glass Caming Options: Satin Nickel

Glass Type in Design: Hammered/Clear Bevels/Chinchilla

Doors Available in: Steel/Smooth Fibreglass/Woodgrain Fibreglass

Please visit a local KV Dealer to see our full colour chart.





OPTIONS

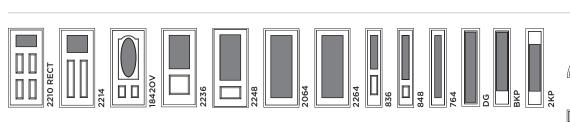


1 2 3 4 5 6 7 8

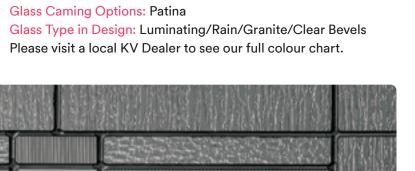








Doors Available in: Steel/Smooth Fibreglass/Woodgrain Fibreglass
Glass Caming Ontions: Patina



Fraser



This contemporary doorlite is nothing if not imaginative.

Detailed with an arrangement of different textured surfaces and shapes, its precision is both contemporary and timeless.



Privacy Scale




OPTIONS












Doorlite Collections

AVAILABLE SIZES

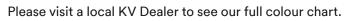


28

Glencarin Doorlite Collections

Doors Available in: Steel/Smooth Fibreglass/Woodgrain Fibreglass Glass Caming Options: Satin Nickel/Patina

Glass Type in Design: Hammered/Glue Chip/Glue Chip Bevels







Glencarin collection features a combination of Hammered glass, Glue Chip and Glue Chip Bevels.

The collection's reflective presence is inviting without sacrificing intimacy.



Privacy Scale



OPTIONS

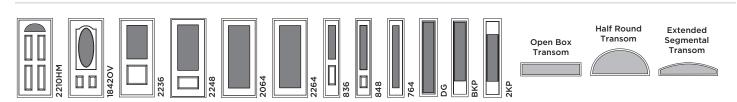


2210HM 4-Panel Woodgrain Fibreglass Door









Kenway

Doors Available in: Steel/Smooth Fibreglass/Woodgrain Fibreglass Glass Options: Metallic (1") Grill Finishes in: Brass/Satin Nickel/Flat Black Black Chrome/Antique Bronze

Glass Type in Design: Sandblast with 1 1/2" Clear Border Please visit a local KV Dealer to see our full colour chart.



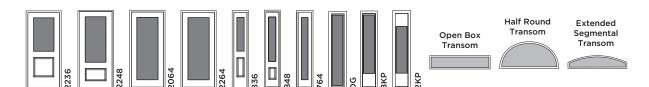
Kenway

ay Doorlite Collections



OPTIONS





Millside

Doors Available in: Steel/Smooth Fibreglass/Woodgrain Fibreglass Glass Options: Metallic (1") Grill Finishes in: Brass/Satin Nickel/Flat Black Black Chrome/Antique Bronze

Glass Type in Design: Sandblast with 11/2" Clear Border Please visit a local KV Dealer to see our full colour chart.



Millside

Doorlite Collections




OPTIONS










Oakdale

Doors Available in: Steel/Smooth Fibreglass/Woodgrain Fibreglass Glass Caming Options: Patina Glass Type in Design: Granite Glass/Water

Please visit a local KV Dealer to see our full colour chart.



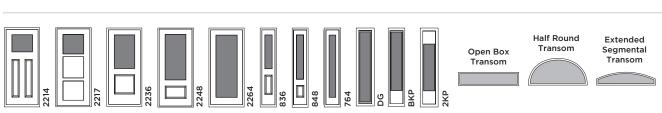


OPTIONS









Santos

Doors Available in: Steel/Smooth Fibreglass/Woodgrain Fibreglass Glass Caming Options: Patina

Glass Type in Design: Sandblast Bevels/Mislite/Clear Bevels Please visit a local KV Dealer to see our full colour chart.

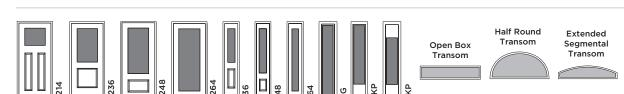




OPTIONS



AVAILABLE SIZES



39

Torrington Sandblast

Doors Available in: Steel/Smooth Fibreglass/Woodgrain Fibreglass Glass Caming Options: Patina/Satin Nickel Glass Type in Design: Sandblast

Please visit a local KV Dealer to see our full colour chart.



Torrington Sandblast

Doorlite Collections



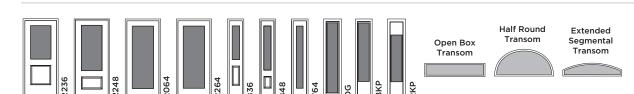
OPTIONS







AVAILABLE SIZES



40

Wilshire Doorlite Collections

Doors Available in: Steel/Smooth Fibreglass/Woodgrain Fibreglass Glass Caming Options: Patina Glass Type in Design: Luminating/Granite/Clear Bevels

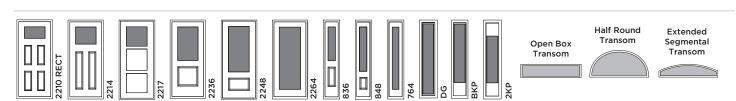
Please visit a local KV Dealer to see our full colour chart.






OPTIONS





Sturdy designs built with accuracy.


Our Wrought Iron Designs deliver a solid, sophisticated design to your home with classic patterns.



02 **W**

Wrought Iron Designs

Doors Available in: Steel/Smooth Fibreglass/Woodgrain Fibreglass Glass Caming Options: Wrought Iron/Sandblast Please visit a local KV Dealer to see our full colour chart.





The Bordeaux is an exquisite collection designed to be the showpiece of your home. The chevron pattern speaks to class, sophistication and design enhancement.

By choosing this contemporary wrought iron design you are highlighting the front entrance of your home while maintaining complete privacy with the Sandblasted backing glass.





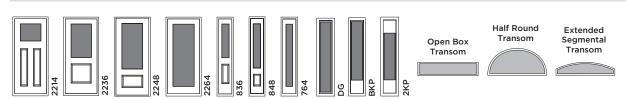
OPTIONS











Doors Available in: Steel/Smooth Fibreglass/Woodgrain Fibreglass Glass Type in Design: Wrought Iron/Sandblast

Please visit a local KV Dealer to see our full colour chart.

Hanover





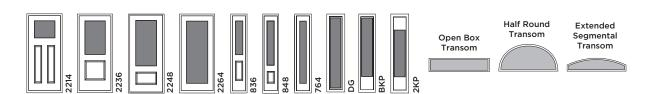
OPTIONS












Doors Available in: Steel/Smooth Fibreglass/Woodgrain Fibreglass Glass Type in Design: Wrought Iron/Sandblast Please visit a local KV Dealer to see our full colour chart

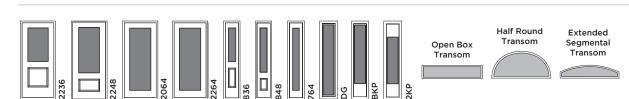




OPTIONS

1 2 3 4 5 6 7 8





Designs with their own personality.

Our Textured Glass Collection feature exclusive styles of glass doors that will enhance the aesthetic of your home.



TG O3

Textured Glass Collection

Please visit a local KV Dealer to see our full colour chart.



Chinchilla

Textured Glass Collection



This simple decorative glass doorlite with Chinchilla combines both traditional and contemporary elements.

Choose this option to add that special touch of elegance, especially for homeowners interested in a more contemporary look.



Privacy Scale



OPTIONS































Doors Available in: Steel/Smooth Fibreglass/Woodgrain Fibreglass Glass Type in Design: Rain

Please visit a local KV Dealer to see our full colour chart.



Rain

n Textured Glass Collection

TG02

Decorative and chic, this Rain glass provides a look like no other.

Simple and inviting with the right pop of excitement, this textured glass option will be the perfect addition to your home.



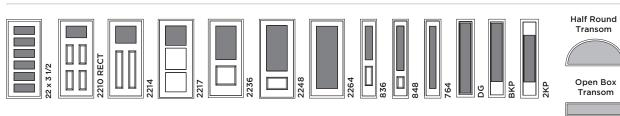
Privacy Scale



1 2 3 4 5 6 7 8








Sandblast

Doors Available in: Steel/Smooth Fibreglass/Woodgrain Fibreglass Glass Type in Design: Sandblast

Please visit a local KV Dealer to see our full colour chart.



Sandblast

Textured Glass Collection

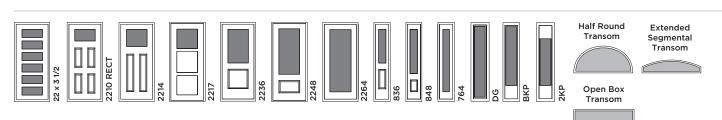


OPTIONS









Intricate designs made with precision.

Our Specialty Door Collections include Venting Units, Internal Mini Blinds, Garden Door Designs, Executive Panels, Clearview, Grill Patterns and Internal Grills & Simulated Divided Lites that you can customize to fit your own style.



SD

Specialty Door Collections

Venting Units

Specialty Door Collections

Our Venting Units feature a doorlite with traditional styling and a removable screen, allowing for fresh air circulation. Each unit opens and closes easily, providing better control and safer operation. Not only is it easy to use, it's virtually maintenance-free.





2236 Clear Vent



2236 Internal Grill Vent



2236 Perimeter Vent



2236 Optika Silkscreen Vent



2248 Clear Vent



2248 Internal Grill Vent



2248 Perimeter Vent



2248 Murano Sandblast V Groove Vent *Available In Clear V Groove



2248 Optika



2248 Transit Silkscreen Vent



2064/2264 Clear Vent



2064/2264 Internal Grill Vent



2064/2264 Perimeter Vent



Sandblast V Groove Vent *Available In Clear V Groove



Silkscreen Vent



2064/2264 Transit Silkscreen Vent

Internal Mini Blinds



Built into the glass, these maintenance-free Internal Mini Blinds allow you to control the amount of privacy and sunlight you want in your home.

We provide them in many standard sizes, and with the standard raise, lower, and tilt features.



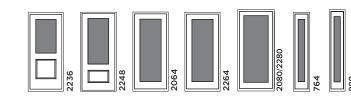
Please visit a local KV Dealer for custom size and colour availability.







AVAILABLE SIZES



Internal Mini Blinds

Garden Door Designs

Specialty Door Collections



Bring the outdoors in

Crafted with functionality in mind, The Garden Door collection is designed to replace existing sliding patio doors, creating an easy access to your outdoor living space.

With one side fixed and one side operating, this collection is designed to be customized for your individual needs. Get creative and add your own personal touch to any KV Garden Door with our customizable options.



Clear LE/AR



15 Lite Flat Internal Grill LE/AR



Mini Blind



Clear Vent LE/AR



Clear Vent Internal Grill LE/AR




Rain



Strathallar





Hinge Options - Viewed from Outside



Please specify your preferred hinge option when ordering. All Garden Door systems come standard with a sliding screen. The glass models shown are only a few options. Customize your door by using any glass design or create your own.

Our high definition Executive Panels are elegantly designed to project outwards as opposed to the standard embossed door design, bringing refinement and style to our Executive Door collection. Choose the glass pattern that most appeals to you from our Decorative and Wrought Iron Collections.



01. EXE 500 2248 / EXE 848

02. EXE 500

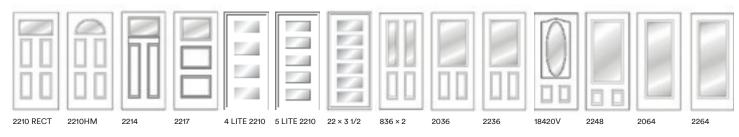
Clearview


These clear glass doorlites, with no textures or designs, offer a simplicity that complements any home and personal taste.

Available in different sizes, this doorlite harmonizes with any architectural detail in your home.

Privacy Scale 1 2 3 4 5 6 7 8

Clear Low Argon Doorlite



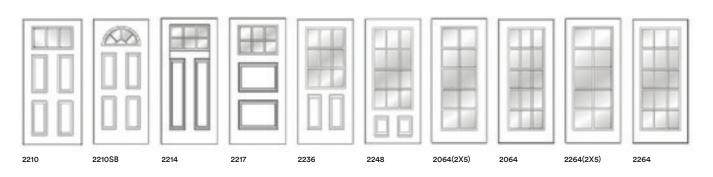


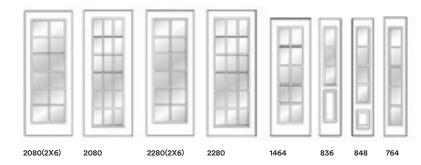
Grill Patterns



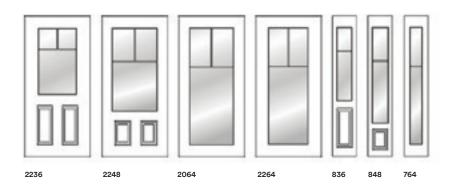
KV Custom Windows + Doors also offers a selection of standard Grill Patterns for you to accessorize your door with your choice of interior and exterior grills. Our diverse styles of Grill Patterns bring a sense of simplicity to your Entrance Door. Choose from a variety of classic and traditional designs to get the look that's right for your home.

Colonial Grill Pattern

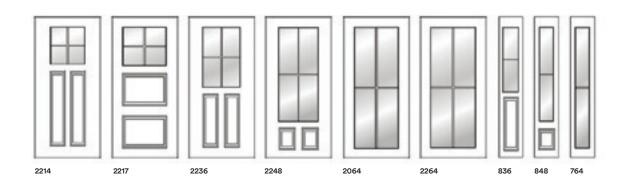




Country Style Grill



Classic Grill

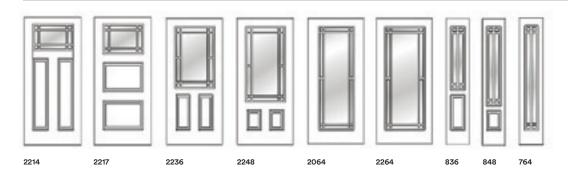


Grill Patterns

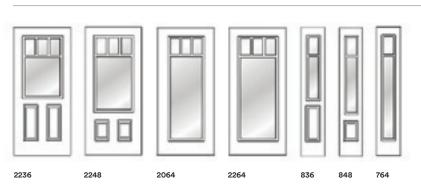
Specialty Door Collections



Prairie Pattern Grill



Hanging Grill Pattern



Direct Glaze



Transoms











Open Box Transom

Half Round Transom

xtended Segmental

pen Box Transom

Half Round Transom

Extended Segmental


Don't see the Grill Pattern you want?

KV Custom Windows + Doors can custom design grill patterns exclusively for you. Please speak to your local KV Dealer to find the internal grill doorlite of your dreams.

Internal Grills & Simulated Divided Lites



The Internal Grills are timeless designs on a doorlite using horizontal and vertical bars that separate the doorlite into panes. In addition to having the largest selection of grills, KV Custom Windows + Doors can also create a customized grill pattern to perfectly fit your home.











A simulated divided lite is when an Entrance Doorlite has grills attached to the inside and outside of the glass.

▶ Talk to your local KV Dealer about paint options to match your door colour.

1 1/8" Beveled SDL Doors

White
2-Tone Available

Brass

Timeless, traditional designs.

Our Standard Door Collections feature our classic designs that effortlessly complement your home.



SDC SDC

Standard Door Collections

Alscott

Doors Available in: Steel/Smooth Fibreglass Glass Caming Options: Satin Nickel Glass Type in Design: Double Water/Glue Chip/Clear Bevels Please visit a local KV Dealer to see our full colour chart.





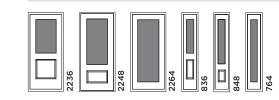
OPTIONS







AVAILABLE SIZES



Claremont

Doors Available in: Steel/Smooth Fibreglass
Glass Caming Options: Patina
Glass Type in Design: Water/Clear/Granite/Seedy/Clear Bevel
Please visit a local KV Dealer to see our full colour chart.





OPTIONS

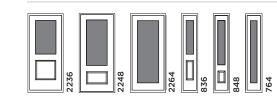








AVAILABLE SIZES



 $\frac{78}{2}$

Doors Available in: Steel/Smooth Fibreglass Glass Caming Options: Patina

Glass Type in Design: Luminating/Clear Bevels

Please visit a local KV Dealer to see our full colour chart.



Massey

Standard Door Collections



Massey brings a contemporary elegance to your entryway with its symmetrical patterning and textured surface.

Offering discreet privacy, it is both dynamic and calming in its personality.



OPTIONS

Privacy Scale

1 2 3 4 5 6 7 8

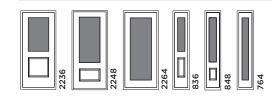








AVAILABLE SIZES



Doors Available in: Steel/Smooth Fibreglass Glass Caming Options: Satin Nickel Glass Type in Design: Luminating

Please visit a local KV Dealer to see our full colour chart.



Misty

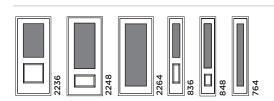
Standard Door Collections



OPTIONS




AVAILABLE SIZES



Stylish additions for your home.

Our KV Custom Entrance Doors come with various options and accessories to add the perfect detail to your home.



OA

Door Options & Accessories




Steel Doors

Door Options & Accessories

Strong and durable, with excellent thermal insulation and no risk of water infiltration, our Steel Doors are available in a beautiful warm white with memorable designs embossed directly into the door. From traditional to contemporary, each door provides a uniquely appealing look.

Design Collection 79"






Design Collection 84"




Prestige Collection 79" & 84"




Prestige Collection 95"



Shaker Collection 79"



Shaker Collection 84"




Shaker Collection 95"




Door Options & Accessories


Classic Collection 79"



90


Classic Collection 84" Door Options & Accessories







Classic Collection 95"



4 Panel Camber Top

Fibreglass Doors

Door Options & Accessories

Our Fibreglass Doors can handle the harsh Canadian climate without cracking, warping or rusting. As elegant as they are sturdy, they're available in a variety of warm wood finishes or classic white, and in a large range of designs and styles.


Smooth Collection: 79"




Smooth Collection: 95"



Oak Collection: 79"



Oak Collection: 95"



Traditional Mahogany Series: 79"




Contemporary Mahogany Series: 79"

GR1 32°,34°,35°,42° GR2 32°,34°,35°,42° GR4 32°,34°,35°,42° GR5 32°,34°,35°,42° GR6 32°,34°,35°,42° GR6 32°,34°,35°,42° GR7 32°,34°,35°,42°











Contemporary Mahogany Series: 95"



Door Options & Accessories

Traditional Mahogany Series: 95"



Fir Collection 79"



lacksquare

Fibreglass Framing System

Door Options & Accessories

The KV Proprietary Fibreglass Framing System combines the performance of Textured PVC with the strength and durability of Finger Jointed Pine Wood. The Finger Jointed Pine provides superior strength and integrity to the door frame, while the textured PVC Wrap provides a Woodgrain Finish and a maintenance-free product both inside and out. Design your perfect door with the flexibility of combining this framing system with our steel or fibreglass doors paired with your desired paint or stain finish.

Panel Stop



Glass Stop



Interior Burlap



Exterior Burlap



15/8" Double Beaded Brickmold



2" Stepped Brickmold



Astragal




4 5/8" Jamb



6 5/8" Jamb





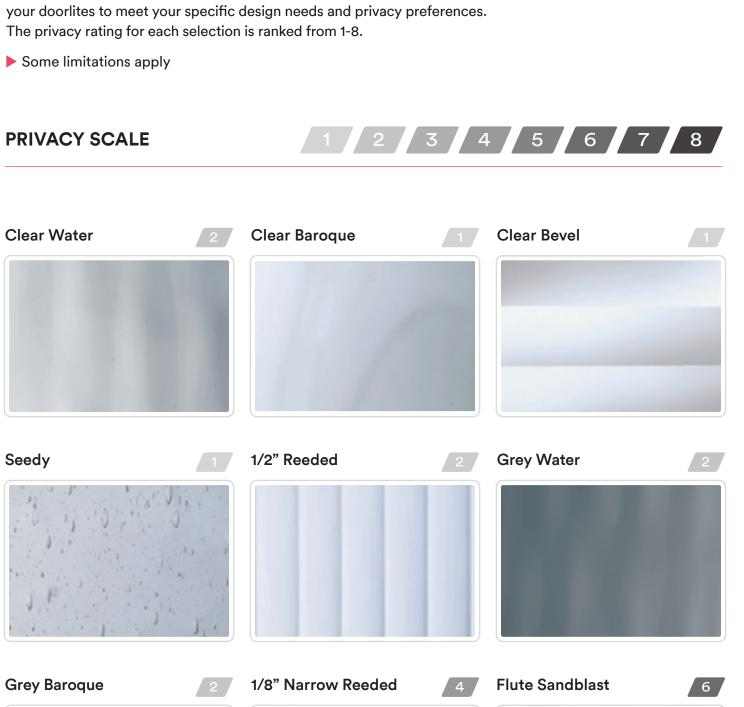
Door Options & Accessories

Textured Glass


Bring character and light to your front entrance.


The possibilities are endless with our wide range of beautiful Textured Glass options. Choose the pattern and texture you want, and we will custom build your doorlites to meet your specific design needs and privacy preferences.

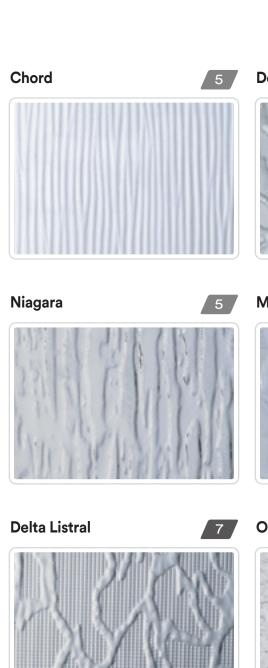








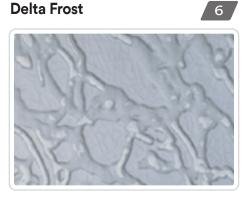






















Express yourself through colour

Choose from 38 Standard Paint Finishes for the interior and exterior of your door. We will match any paint colour you desire. We use a premium paint formula for fade resistance and colour retention. Our water-based paints are environmentally responsible.





Refer to the KV Colour Chart for all KV Standard Colours & Custom Colour Options.



Disclaimer: The colours shown are for representation only. Please consult a local KV Dealer for the KV colour chart to obtain accurate colours.


Standard Features

From frames to hardware, KV Custom Doors are comprised of many different elements. Each standard component works together in harmony to create the perfect door for the homeowner's needs. For more information about our standard features, contact a local KV Dealer near you.

Premium Weather-Stripping

A combination of magnetic and compression or an all compression configuration is standard on all KV custom door systems.

- Magnetic weather-stripping will engage your door to create a positive seal
- · Compression weather-stripping will expand to create a positive seal
- Will not shrink
- Serves as a barrier between you and the elements



Standard on all non-shaped doorlites. Cellular Extruded PVC Foam make for a maintenance-free weatherproof doorlite frame Contemporary design enhances the beauty of the door system Dual seal interior flexible creates positive water seal Interior screw cover eliminates any visible screw plugs

Standard Features

Extruded Vinyl Door Frame

Multi-chambered extrusion for strength, durability and energy efficiency

- Four standard frame depths 4 5/8", 5 5/8", 6 5/8" & 7 5/8"
- Installation strip conceals all screws used for installation
- Co-extruded flexible for water tight seal
- Available in standard white 141 & 136
- Can be painted to match any colour
- FJP Primed insert for structural strength & stability (available in Primed or Interior Vinyl Wrapped)









FJP Pine Frame (Standard Primed)

FJP Primed frame is standard on all KV Custom Door Systems.

- Frame depths available: 4 5/8" x 1 1/4" or 6 5/8" x 1 1/4"
- Eastern White Pine adds extra strength to keep the wood frame from warping or cracking
- All Jambs are available in Primed with options to Vinyl Clad or Oak Wrap
- Made from North American hand selected pine species





From frames to hardware, KV Custom Doors are comprised of many different elements. Each standard component works together in harmony to create the perfect door for the homeowner's needs. For more information about our standard features, contact a local KV Dealer near you.

Wood Lock Block

KV Steel Doors are prefinished with Polytex cool white paint requiring no additional finishing.

Durability

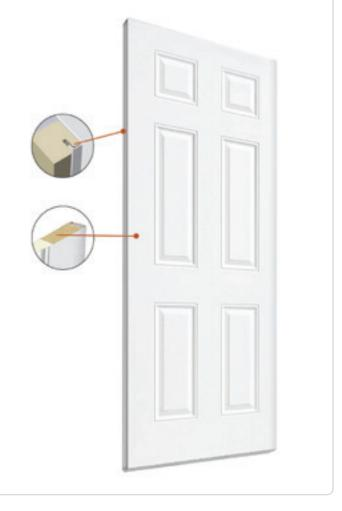
Door skins interlock with the stile, providing additional support to reduce delamination and stretching.

Strength and Security

16" wood lock block provides strength and security while accommodating residential hardware.

Energy Efficient

Filled with an insulating core of 100% CFC-free polyurethane foam, providing better energy ratings than a standard styrene core product.



KV Custom Patented Security Bar

This bar is mounted into the interior jamb and positioned behind the dead bolt and handle using four 4-inch screws.

If external force is applied to the door, the security bars' reinforcement of the jamb helps to prevent the jamb from splitting



Standard Features

Ball Bearing Hinges Standard

Brass, Satin Nickel, Black Chrome, Flat Black or Antique Bronze finishes are available on all KV Custom Door Systems.

- 2.5mm metal with smooth hinge action
- Self Lubricating
- No metal to metal contact




Antique Bronze



Flat Black



Black Chrome



Stainless Steel



Satin Nickel



Brass

Spring Loaded Hinges

Brass, Satin Nickel, Flat Black or Antique Bronze finishes.

- UL Certified for Self Closing
- UL Certified for Fire Rated Steel Doors
- Adjustable tension for ease of operation



Antique Bronze



Satin Nickel



Flat Black



Brass

107

C

Caming Options | Adding visual style

Door Options & Accessories

Whether you want a contemporary look or old-world charm, our customized hand-soldered metals ensure your glass panels will be strong enough to endure the wear and tear of daily use. Choose from four finishes and we will custom build the doorlite to meet your needs.

Low Profile Sill Options

- 45/8" & 65/8" LP fixed sill is available on all KV Custom Door Systems
- Low profile sill is perfect for retrofit application where interior crown height needs to be as low as possible
- The aluminum and vinyl sill is thermally broken to eliminate any frost or cold transfer
- Special anti-slip sill design
- Available finishes include Clear Anodized and Black
- Available sill depths from 4 5/8" to 12" overall





Please visit your local KV Dealer to have a closer look at the finish options.





02. Satin Nickel



03. Black Chrome



04. Brass



Anatomy



Anatomy

1. Low Profile Door Sill

Fixed aluminum sill is standard on all KV Custom Door Systems.

- Available sill depth from 4 5/8" to 12" overall
- The aluminum and vinyl sill is thermally broken to eliminate any frost transfer
- Textured profile to help assist in anti-slip surface

2. Extruded PVC Brickmold

Multi-chambered extruded vinyl brickmold.

- Welded corners for strength and durability
- Snaps into accessory groove for a positive water tight fit
- Wood filled for storm door application
- See your local KV Dealer for paint options

3. Weather Tight Adjustable Sweep

All KV Custom Door Systems come standard with the newly designed multi-fin weather tight sweep.

- Designed to integrate with the sill profile to offer superior fit and performance
- Multi-finned design to create positive seal against the elements
- Exterior co-extruded fin to help eliminate any exterior moisture from entering
- Interior screw cover helps to enhance the interior finish and conceal all visible screws
- Fully adjustable and easy to replace

4. Door Slab

24 Gauge hot-dipped galvanized steel.

- Provides long-lasting performance and resistance against rust and corrosion
- Standard factory white finish
- Solid Polyurethane foam core to fill air space and provide insulation and stability
- Continuous wood thermal break around perimeter of door to help eliminate hot and cold transfer and prevent frost and condensation
- See your local KV Dealer for paint options

5. Extruded Vinyl Door Frame

Multi-chambered extrusion for strength, durability and energy efficiency

- Four standard frame depths 45/8", 55/8", 65/8" & 75/8"
- Installation strip conceals all screws used for installation
- Co-extruded flexible for watertight seal
- Available in standard white 141 & 136
- Can be painted to match any colour
- FJP Primed insert for structural strength & stability (available in Primed or Interior Vinyl Wrapped)

These exterior accessories will add even more

beauty, value and efficiency to an already

outstanding Entrance Door.

Decorative Brickmolds

These exterior accessories will add even more beauty, value and efficiency to an already outstanding Entrance Door.

PVC Extruded Double Beaded



PVC Clad Double Beaded



Vinyl Wrapped Double Beaded



FJP Primed Double Beaded



► See your local KV Dealer for paint options



7/8" Standard



11/4" Standard



1 1/4" Siding



11/4" Contoured



2" Stepped



2 1/2" Siding



3 1/2" Stepped



3 1/2" Contoured



Nailing Fins

A Nail Fin is installed on the exterior side of the Entrance Door.

11/8" Set Back



Flush



For our complete list of exterior accessories, please contact your local KV Dealer.

110

Advanced Lock Systems

KV Custom Windows + Doors is proud to provide Advanced Lock Features as options with your Entrance Door purchase.

Door Options & Accessories

Multi-Point Lock System

For maximum security, KV Custom Windows + Doors offers a Multi-point Lock System that activates automatically by simply closing the door.

The upper and lower latches instantly engage and become 2 additional deadbolts. The door is locked when you simply turn the knob or key, engaging the central deadbolt.

Finishes

Customize your handle by choosing the following finishes to add the final touch to your entryway.

Matte Black

(MB)

Dark Bronze

(DB)



Satin Nickel (SN)



Pewter (PW)



Brass (BR)

Finishes are for digital representation only.



Astragal Mortise Lock System

Advanced Lock Systems

The Astragal Mortise lock is a simple and easy lock system that engages a high security steel flush bolt system with the flick of one simple lever.

The Astragal Mortise lock comes standard on all KV double doors which are fitted with the optional Multi-point Locking System.







Gripsets



Levers



14

Hardware

High quality, smart-looking hardware is the perfect accent for a stunning door. Talk to us about our sleek, well-designed options for gripsets, deadbolts, finishes and more. We have the superior product knowledge and expertise to match your style of door with elegant hardware constructed to function beautifully for years to come.

Gripsets

Whether contemporary or traditional, KV Custom Windows + Doors provide gripsets for any Entrance Door.



Interior Kits & Passage Kits


Complement the interior of your home with one of the various options of interior kit & passage kits.



Deadbolts

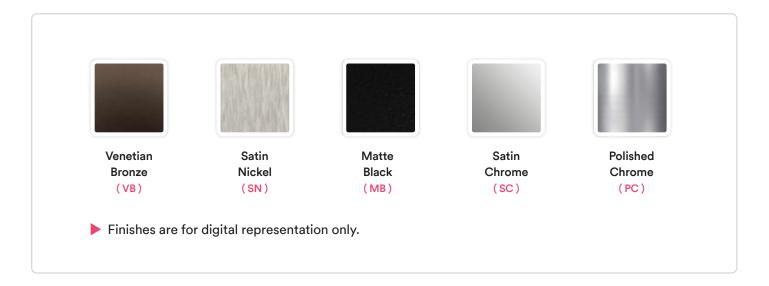
Ensure the security of your home with KV's deadbolt locks. With more security than a regular spring bolt lock, our deadbolt locks come in various styles and colours.





Finishes

Customize your handle by choosing the following finishes to add the final touch to your entryway.



Technology

KV Custom Windows + Doors proudly offers beautifully designed products with state-of-the-art technology, providing your home with the pinnacle of energy, security and longevity.

Thermal Insulation

Protection from outside temperatures.

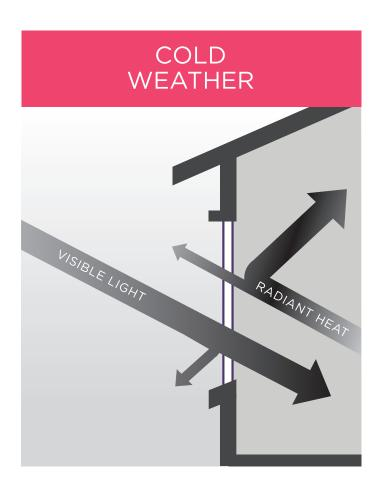
Low E Coating is an applied metallic coating that provides added protection against harmful UV rays and keeps your home insulated against energy loss during all seasons. The layers of transparent silver allow the glass to reject the sun's heat in the summer and reflect furnace heat back into your home in the winter.

Argon Gas is an inert, low moving gas that gives the best thermal performance possible. By replacing the air between the panes of a glass unit with Argon Gas, heat loss is prevented.

Low E coatings and Argon Gas are standard on all KV Windows, Entrance Doors, and Patio Doors, creating the most balanced energy performance for both winter heatings and summer cooling.

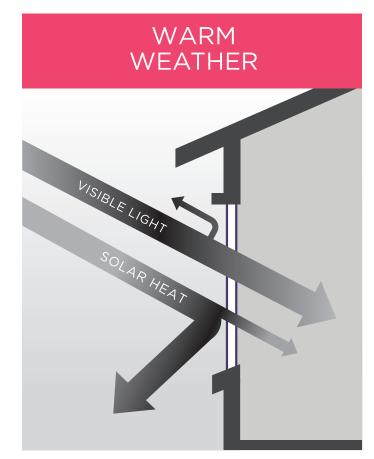
Cold Weather

Radiant heat is kept inside your home during winter.



Warm Weather

UV is reflected back out in the summer.



KV Lifetime Warranty

So you can relax.

KV Custom Windows + Doors takes pride in offering our customers an industry leading "Limited Lifetime fully Transferrable" warranty. We give every Window, Entrance Door, and Patio Door our undivided attention and warrant that our products will be free of any material or manufacturing defects. We offer our Lifetime Warranty on solid PVC white and cream colours against blistering, peeling, flaking, cracking or fading. Windows and Doors with exterior paint have a 15-year warranty.



See your local KV Dealer for full details of the KV Warranty or to obtain a copy of the KV Warranty Certificate.

The Energy Star Program

Energy efficiency at its best.

The Energy Star Program helps homeowners make educated choices when purchasing new windows and doors. KV Custom Windows + Doors meets or exceeds in all of Canada's four regions and offers maximum insulation during the coldest winters, hottest summers, and every day in between. Our products meet the Energy Star program guidelines for helping businesses and individuals protect the environment through the superior energy efficiency.



Protecting the environment

Making a positive impact on the planet.

At KV Custom Windows + Doors, we are proactive in controlling waste by recycling all unused raw materials in our manufacturing processes, including PVC, steel, fibreglass, glass, paper and cardboard. We also partner with Vision Extrusion & Cardinal to design new products that help reduce in-home energy costs.



Condensation Door Options & Accessories Door Options & Accessories

KV Custom Windows + Doors values being innovative and are always searching for solutions to make life easier for customers. KV Custom Windows + Doors provides customers with industry leading products that reduce the amount of maintenance required in their home.

What is Condensation?

Condensation is the formation of moisture that appears on the inside surface of a Window, Patio Door or Entrance Door. It often occurs in winter when the warm air inside the house is a higher temperature than the colder air outside. The higher the moisture levels in the air inside the house, or the colder the temperatures outside, the heavier the condensation.

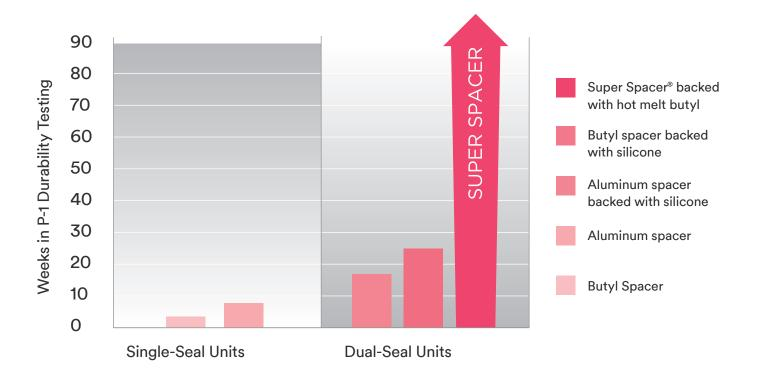
Condensation occurs first around the edge of the glass unit, where surface temperature are coldest. If a standard "aluminum" spacer exists, condensation will form on the glass edge when temperatures fall, even if there is minimal humidity indoors.

Black "S" Class Super Spacer®

All KV Custom Windows + Doors insulated glass units come standard with the industry leading warm edge spacer system, the Black "S" Class Super Spacer®. The patented Super Spacer® is the only non-metal spacer manufactured out of 100 percent polymer foam offering performance qualities greater than any other spacer system. The Super Spacer® is placed around the edges of the glass unit, reducing the occurrence of condensation.

Strength Classification

The Super Spacer has been tested using the toughest durability test, the P-1 chamber. Tests are done on a weekly basis, consisting of bombarding KV's windows and doors with humidity and UV exposure.



Let's talk

We welcome the opportunity to provide you with more information about the benefits of the Black "S" Class Super Spacer, and how it minimizes the occurrence of condensation in your glass units today, tomorrow and for the life of your KV's windows and doors.

Please contact your local KV Dealer to better understand your insulated glass options.















kvcustomwd.com

120







NAFS CERTIFIED
NORTH AMERICAN FENESTRATION STANDARD

IGMA